



Why choose SPACESLIDE?

At Spaceslide, we're passionate about creating beautiful wardrobes and storage solutions that maximise your space. We understand that each room is unique, and that's why we work with you to create the perfect solution for you and your home.

Contents

SLIDING WARDROBES		HINGED WARDROBES		WARDROBE INTERIORS	
Signature	8	Latitude	46	Premier	60
Deluxe Shaker	14			Towers & Shelving	66
Premium Mini	20				
Premium Midi	26				
Classic	32				
Room Dividers	38				
BEDROOM FURNITURE		FINISHING TOUCHES		MORE INFORMATION	
Drawer Units	72	Storage & Lighting	80	Panel & Glass Finishes	98
Desks	76	Glass Doors	82	How to Find Us	102
		Mood boards that Inspire	88		













Sliding WARDROBES

BROWSE OUR COLLECTION OF BUILT IN SLIDING WARDROBES, SEAMLESSLY TAILORED AROUND YOU. ALL CUSTOM MADE TO SUIT YOUR SPACE, STYLE AND STORAGE NEEDS, OUR SLIDING WARDROBES MAKE THE MOST OF EVERY INCH OF SPACE.

Create a full wall display that grabs attention and envy from all, or have a space better utilised in smaller rooms that need as much floor space as we can give them.

Signature SLIDING DOORS

Our Signature range offers versatile sliding doors which will help you to transform any room. Available in an ergonomic curved frame design or a modern angular frame, enjoy opening your doors in luxury.





Choose the modern angular Signature frame, or our more subtle curved frame. Both are 31mm wide and made from aluminium.



Have fun creating your own look from our range of door designs and finishes.

Shown here: 4 panel doors in Dove Grey glass & Mirror with our Dove Grey frame.



Shown here: Offset Fineline doors in Bronze Mirror & Soft Black panel with our Matt Black frame.



Shown above: Offset 2 panel in Dove Grey glass & Charcoal Weave with our Matt Black frame.

Shown right: Single panel in Storm Grey glass with our Dove Grey frame. Also showing: Premier Storage, see our full Wardrobe Interiors collection on pg 60.



0800 980 3499 | SPACESLIDE.CO.UK



DOOR FINISHES



Dove Grey

Arctic White Pure White

WOOD / MATERIAL EFFECT



^{*} Wood / Material effect panels.

FRAME FINISHES DOOR DESIGNS







ngle panel Offset 2 panel C

From 1.1 to 2.49m high.

From 1.1 to 5m wide.

MADE FOR ANY SPACE

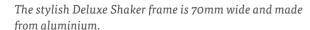
Deluxe Shaker

SLIDING DOORS

The Deluxe Shaker range is a timeless design that offers the flexibility to create a contemporary or traditional style. Choose from a variety of glass, mirror and panel options to create your desired look.









Our Tower Units and Hangers can be placed anywhere inside the wardrobe to suit you!

Shown here: 2 panel doors in Bronze Mirror with our Dove Grey frame.



Shown here: Single panel doors in Dove Grey glass with our Dove Grey frame.

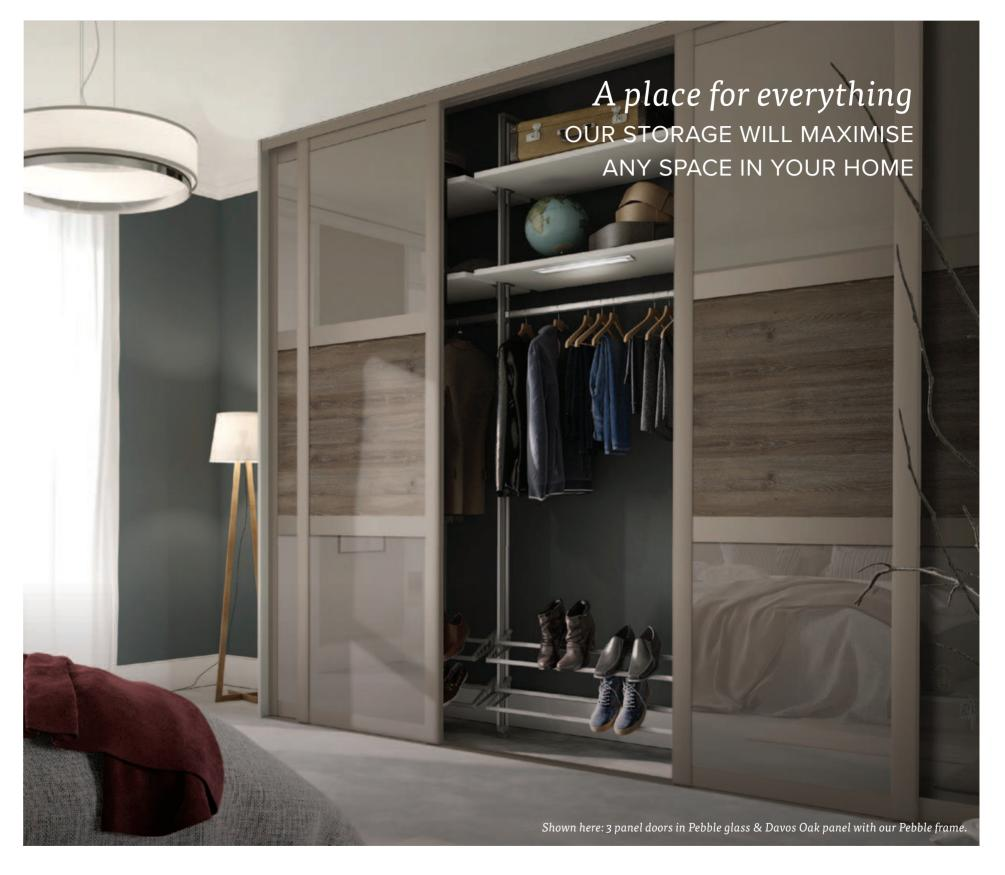
Also showing: Tower Unit in Stone Chestnut, see our full Wardrobe Interiors collection on pg 60.





Shown top: Single panel doors in Mirror & Cashmere Panel with our Cashmere frame.

Shown bottom: 2 panel doors in Mirror & Blue Shadow glass, Single panel door in Mirror with our Dove Grey frame.



MADE FOR ANY SPACE

Wardrobes can be fitted from 1.1 to 5m wide with up to 6 doors, and can range from 1.1 to 2.49m high.



Shown here: Four panel doors in Grey Mirror with our Cashmere frame.

DOOR FINISHES

GLASS / MIRROR




WOOD / MATERIAL EFFECT



FRAME FINISHES



DOOR DESIGNS







The Premium Mini's sleek frame is just 11.5 mm wide and made from aluminium.

Our handles can be fitted at any height.

Premium Mini

SLIDING DOORS

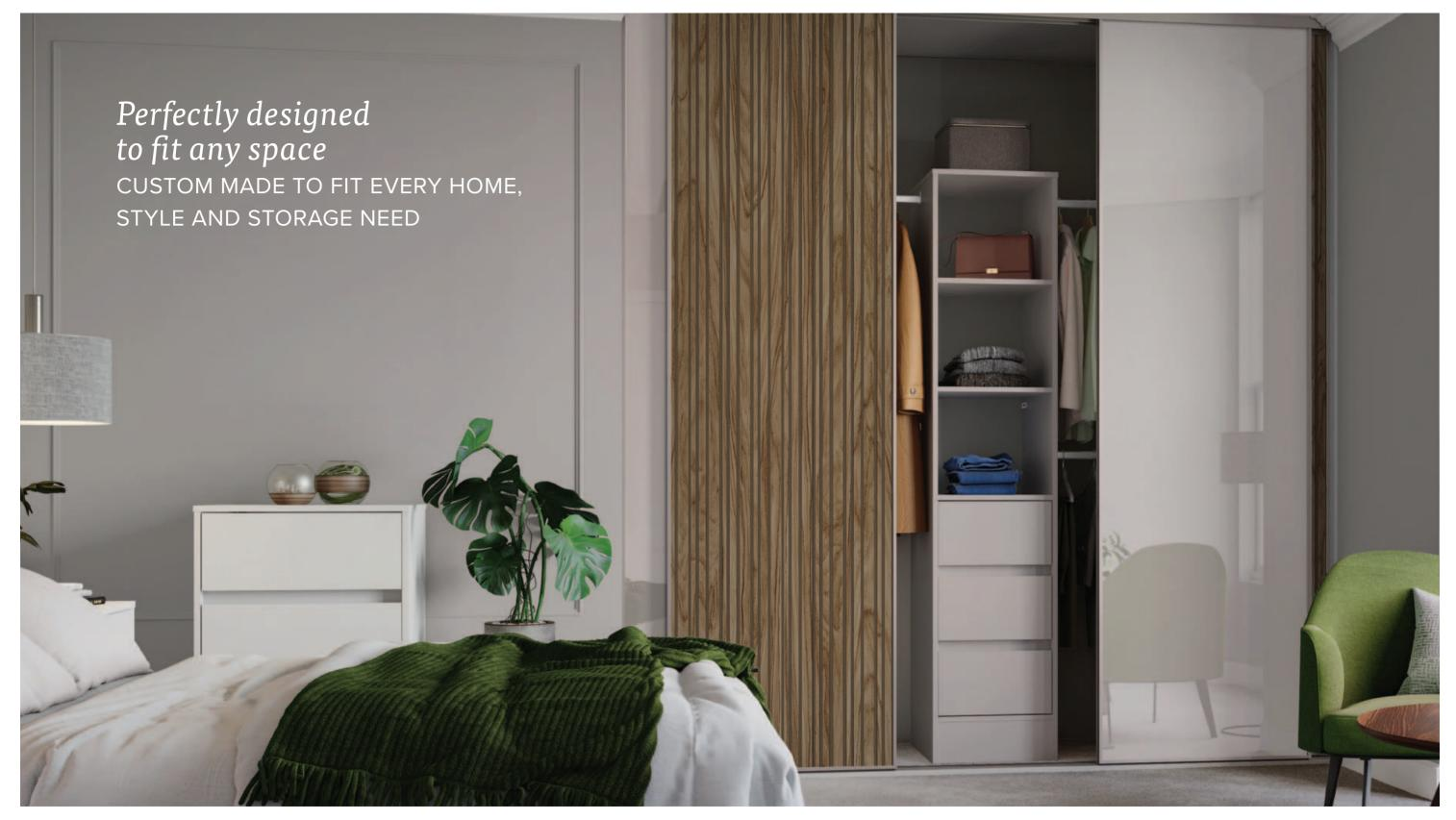
A virtually frameless system, the Premium Mini sliding door creates a clean, minimalist look. The Mini frame provides a contemporary design for your sliding wardrobe doors.





Shown here: Single panel Grey Mirror with our Matt Black frame.

Also showing: Premier Storage, see our full Wardrobe Interiors collection on pg 60.



Shown here: Single panel doors in Light striped wood effect & Cashmere glass with our Cashmere frame.

Also showing: Tower units in matching Cashmere finish, see our full Wardrobe Interiors collection on pg 60.

MADE FOR ANY SPACE

Wardrobes can be fitted from 1.1 to 5m wide with up to 6 doors, and can range from 1.1 to 2.49m high.



Shown here: Offset fineline doors in Dove Grey panel & Blue Shadow glass with our Dove Grey frame.

DOOR FINISHES GLASS / MIRROR






WOOD / MATERIAL EFFECT




FRAME FINISHES

Dove Grey



DOOR DESIGNS



Premium Midi

SLIDING DOORS

If you're after a stylish look for your sliding wardrobe doors, our Premium Midi range offers an additional touch of class. This range is available in a variety of configurations, with glass, mirror and wood effect panel options.





The contemporary Premium Midi frame is 35 mm wide and made from aluminium.



Our Premier Storage allows you to adjust your interiors to suit your needs! See our full Wardrobe Interiors collection on pg 60.

Shown here: 3 panel doors in Mirror & Cashmere glass with our Cashmere frame.



Our Tower Units and Hangers can be placed anywhere inside the wardrobe to suit you! See our full Wardrobe Interiors collection on pg 60.

Shown here: Vertical 2 panel doors in Black glass & Mirror with our Silver frame.



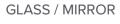


Shown above: 4 panel doors in Sage glass with our Satin Silver frame.

Shown left: Fineline doors in Mirror & Dark Blue glass with our Satin Silver frame.




DOOR FINISHES





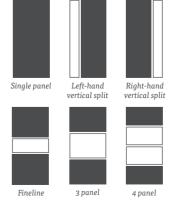
WOOD / MATERIAL EFFECT



FRAME FINISHES

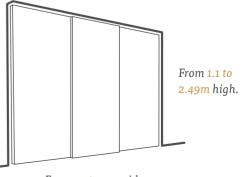


DOOR DESIGNS



MADE FOR ANY SPACE

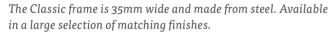
Wardrobes can be made from 2 - 6 doors wide.



From 1.1 to 5m wide.

Storm Grey







Try our Premier Storage in your wardrobe to make the most of the space inside! See our full Wardrobe Interiors collection on pg 60.

Shown here: Fineline doors in Dove Grey & Carini Walnut panel with our Dove Grey frame.



SLIDING DOORS

Our Classic sliding door solution gives you the look you want without blowing the budget. This range is available in a selection of configurations, with glass, mirror and wood effect panel options as well as colour matched frames.





Shown here: 4 panel doors in Pure White glass with our Black frame.

Also showing: Tower Unit, see our full Wardrobe Interiors collection on pg 60.





Shown top: 3 panel doors in Pebble Panel, Single panel door in Mirror with our Pebble frame.

Shown bottom: Single panel doors in Mirror with our Oak frame.



MADE FOR ANY SPACE

Wardrobes can be fitted from 1.1 to 5m wide with up to 6 doors, and can range from 1.1 to 2.49m high.



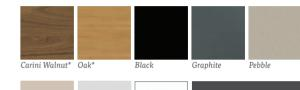
Shown here: 4 panel doors in Dove Grey Glass & Mirror with our Dove Grey frame.

DOOR FINISHES

GLASS / MIRROR



WOOD / MATERIAL EFFECT



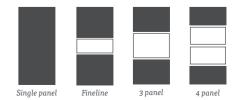


See larger swatches on pg 98. * Wood / Material effect panels.

FRAME FINISHES



DOOR DESIGNS



Room Dividers

SLIDING DOORS

Open plan living is a joy, but sometimes you need space for yourself; be it for your home office, or simply to divide a room up to so that people can have time to themselves!

Our Room Divider doors offer a 'non-permanent' solution that can be made to fit any size room allowing a temporary division of space, without building any walls! From dividing a living space to adding a walk-in wardrobe, this collection of designs is ideal.

We have a number of toughened glass options exclusive to the Room Divider door collection. From clear glass to our latest reeded glass panels – this range of doors will add instant luxury and value to any property.





Choose the Signature modern angular frame or our more subtle curved frame. Both are 31mm wide and made from aluminium.



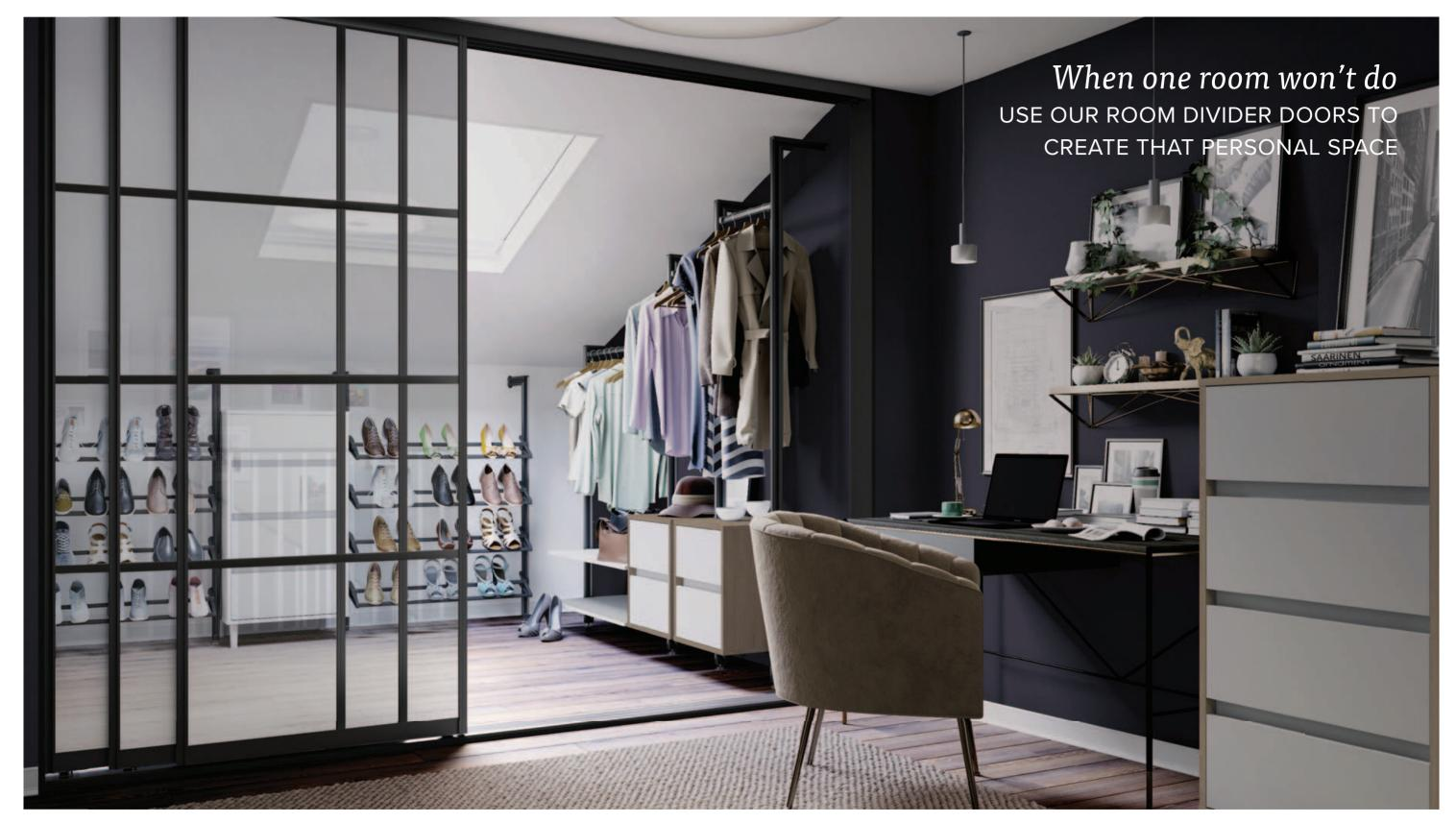
Our Triple track allows you to push all three doors to one side at once, creating a larger opening.

Shown here: Offset 2 panel doors in Mirror & Blue Shadow glass with our Dove Grey frame.



Create a stunning walk-in wardrobe anywhere in the home.

Shown here: Offset 2 panel doors in Reeded Glass with our Matt Black frame.



Room Dividers are double sided and come with exclusive toughened glass finishes.

Shown here: 4 panel doors in Clear glass with our Matt Black frame. Also showing: Premier Storage, see our full Wardrobe Interiors collection on pg 60.

MADE FOR ANY SPACE

Wardrobes can be fitted from 1.1 to 5m wide with up to 6 doors, and can range from 1.1 to 2.49m high.



Shown here: 3 panel doors in Clear Glass with our Dove Grey frame.

DOOR FINISHES

GLASS / MIRROR



WOOD / MATERIAL EFFECT

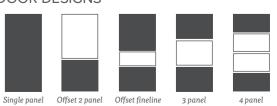


FRAME FINISHES





DOOR DESIGNS

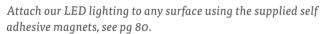



Hinged WARDROBES

WELCOME TO OUR LATEST COLLECTION
OF WARDROBES THAT BREAK THE MOULD
FOR SPACESLIDE. WE HAVE LED THE WAY
IN SLIDING WARDROBES SINCE 1975,
BUT WE WANTED TO BE EVEN MORE
VERSATILE, OFFERING A WIDER RANGE OF
SOLUTIONS FOR THE HOME.

This new collection offers a choice of door designs, in a large selection of colours, material and wood effect finishes. There is a range of handles to beautifully complement each.







Maximise your interior space & get full access within your wardrobe.

Latitude

HINGED DOORS


Seamless, bold and fully fitted, our new collection of hinged wardrobes offers an eye catching design, with the added benefit of matching or complementary interior finishes.

Available in a modern or traditional door design - this new collection caters for every home. Pair coloured panels with 'textured' wood or material effects to create a unique look.



Shown here: Single panel doors in Indigo with our Mango handle in Matt Black.





Shown here: Single panel doors in Soft Black & Dark Striped wood effect with our Edge Straight handle in Matt Black.

DOOR FINISHES

WOOD / MATERIAL EFFECT



See larger swatches on pg 98.
* Wood / Material effect panels.
**Super Matt finish.

DOOR DESIGNS



Single panel

HANDLE STYLES

See pg 101 for detailed information on available handle finishes & sizes (Images shown below not to scale.)

















HANDLE FINISHES









Antique Brass Brushed Brass Inox



Our collection of Latitude wardrobes maximises the inside of your wardrobe by not including unnecessary panelling, allowing you to use the full width, creating less mess and less waste.

Shown here: 4 panel Shaker doors in Reed Green with our Elan handle in Brushed Brass.



The Latitude wardrobe fits a minimum ceiling height of 2.25m. The doors can be configured to fit any width from 0.65m to as wide as you need - available as single and double wardrobes.

Each wardrobe is professionally fitted and fully scribed to give a seamless finish.





Shown top: 2 panel shaker doors in Indigo with our Edge Straight handle in Inox.

Shown bottom: 3 panel Shaker doors in Dove Grey with our Edge Straight handle in Inox.



Shown here: 4 panel shaker doors in Pebble with our Mango handle in Matt Black.



Shown here: 4 panel Shaker doors in Taupe with our Mango handle in Matt Black.

DOOR FINISHES

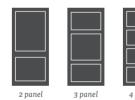
WOOD / MATERIAL EFFECT





shmere Dove Gre

DOOR DESIGNS



HANDLE STYLES

See pg 101 for detailed information on available handle finishes & sizes (Images shown below not to scale.)









Edge Straight

ht Square





unor Pack

HANDLE FINISHES



Wardrobe

CONTINUE THE LOOK WITH OUR
COLLECTION OF COLOUR MATCHED
WARDROBE INTERIORS, THAT CAN
EITHER MATCH YOUR DOORS PERFECTLY
OR CAN SIMPLY COMPLEMENT THEM —
THE CHOICE IS YOURS.

Our interiors come in a wide range of options and styles, so you can design a truly bespoke storage solution.

All our interiors are available in a wide range of wood finishes which can be paired, complemented or contrasted with our sliding and hinged wardrobe doors.

Premier

WARDROBE INTERIORS

Don't be restricted by fixed Wardrobe Interiors that can't adapt to your lifestyle. Our Premier Storage systems are so flexible that they can fit any space, for any purpose.


With our Premier Storage system you have the ability to add, remove or simply change it to suit different needs at any time.

From single hanging for long dresses, to double, even triple hanging for shirts, trousers or even scarves – whatever you want!





Each of the Premier stanchions can be cut to size, allowing you to fit in the most awkward of spaces. Perfect for under the eaves storage or under the stairs.



This modular system lets you position the components anywhere. Allowing you to move them any time as your needs change.

Shown here: Premier Storage system in White.






Shown above: Premier Storage system in Stone Chestnut.

Shown left: Premier Storage system in Pebble.

 ϵ_{0}



FINISHES

SHELF & DRAWERS



* Wood / Material effect panels.

HARDWARE



Our cut to size stanchions fit ceiling heights from 1.1 to 2.78m high, and can go as wide as you need! Whether it's a small room or a large room, for a reach-in wardrobe or a walk-in closet - find the perfect storage to fit your space.

ANY SIZE AND ANY USE



Great for hallways or under stairs. From 0.8 - 1.8m wide and up to 2.78m high.



Long dresses or short. It doesn't matter when hanger bars can be positioned anywhere you want! From 0.8 - 1.8m wide and up to 2.78m high.



Our larger kits are perfect for bedrooms that need more storage. From 2.4 - 3.35m wide and up to 2.78m high.

Towers & Shelving

WARDROBE INTERIORS

A selection of Tower Units and long shelving, paired with hanger bars that can be cut to size to suit your wardrobe interior. Colour match or complement your doors effortlessly with our selection of Bedroom Furniture that can be positioned anywhere in the wardrobe to suit your storage needs.




The handleless design gives a cleaner look.




Pair your interiors perfectly with the Tower Units or Shelf & Hanger Units.

Shown here: Tower Unit in Oak.



Colour match your Wardrobe Interiors to your end panels and furniture. A great solution for smaller bedrooms.

Shown here: Shelf & Hanger in Cashmere, paired with our Nebraska Oak end panel.



Choose from shelf or drawer combinations to match your storage needs. For wide opening spaces build up multiple storage units.


Shown here: Tower Units in Carini Walnut.

SHELF & HANGER



A simple Shelf and Hanger, which can go as wide as 2800mm. (500mm deep) - ideal for an easy storage solution.

TOWER UNITS



SHELVES ONLY

SHELVES & DRAWERS

Our Tower Units can fit in any opening space up to 2800mm (this includes the tower as well as the hanger bars). The towers are available in 450 and 600mm wide units with the option of shelves only or shelves and drawers.

W Up to 3100* H 2100 D 500mm

*Hanger bars come in 2500mm length, can be cut to size.

FINISHES



Cashmere

ve Grey

te

* Wood / Material effect

Bedroom

DESIGNED TO COMPLEMENT BOTH OUR SLIDING AND HINGED WARDROBES, OUR COLLECTION OF FREE STANDING FURNITURE CAN BE COLOUR MATCHED TO YOUR DOOR OR WARDROBE INTERIOR CHOICE.

Drawer Units in multiple sizes, with colour combinations where you can mix your drawer fronts to the carcase, to desks that can work as part of a home office or as a dressing table.





De-clutter your space in style with our Bedside Table, the perfect size for storing all those essentials. Available in 3 widths, with either legs or a plinth base.

All our Drawer Units can have matching carcase to drawers, or you can mix and match any of the wood finishes together. All perfectly matched to your doors.

Drawer Units

BEDROOM FURNITURE

Complement or contrast your sliding wardrobe with our selection of bedroom furniture. Now available with a plinth base, you can have these made to suit either our Towers & Shelving storage interior units or our Premier Storage designs.



Match, complement or contrast your wardrobe with our Drawer Units, all of which are available with either wooden legs or a plinth base.

Shown here: Tallboy in Sand Orleans Oak & Dove Grey.



FINISHES

WOOD / MATERIAL EFFECT









W450 x H681 x D504mm W600 x H681 x D504mm W1000 x H681 x D504mm



CHEST OF DRAWERS X3 drawer system:

W450 x H984 x D504mm W600 x H984 x D504mm W1000 x H984 x D504mm



W600 x H1213 x D504mm

TALLBOY X4 drawer system:

All Drawer Units are available with a choice of legs or plinth bases.

Desks

BEDROOM FURNITURE

Whether you're looking for a standalone desk to match current sliding doors and wardrobes, or to install a new home office, you can design the furniture you want to meet your specific style and needs.

Available in 2 designs.



Our desks are available in 1100 and 1400mm wide units, with a choice of drawer widths.

See next page for detailed information on availability.



Available in left or right hand designs, soft close fitted to drawers as standard.

Shown here: Single drawer Desk in Cashmere.



All our custom desks can be matched to other Spaceslide products, from sliding wardrobes and interiors through to bedroom furniture.



SINGLE DRAWER DESK

W1100 & 1400 x H730 x D504mm (450mm wide drawers on our 1100mm & 1400mm wide desk, and 600mm wide drawers on our 1400mm).



2 DRAWER DESK

W1100 & 1400 x H730 x D504mm (450mm wide drawers on our 1100mm & 1400mm wide desk, and 600mm wide drawers on our 1400mm).

FINISHES

WOOD / MATERIAL EFFECT



See larger swatches on pg 98.


*Wood / Material effect panels.

** Drawer fronts only.



drawers on the left or right hand side.

Shown here: 2 drawer Desk in Dove Grey & Davos Oak.



Light up the entire wardrobe, or simply put a spotlight on your favourite piece using our PIR lighting.



Available in 2 lengths with self adhesive magnet fixings to attach anywhere in your wardrobe.

Storage & Lighting

ACCESSORIES

Keep your drawers tidier - our drawer organisers are available in 3 sizes, which fit perfectly in Spaceslide's Wardrobe Interiors, Drawer Units and Desks.

Illuminate your wardrobe with our LED lighting. Removable, rechargeable, with a PIR sensor. Available in 2 lengths: 200mm and 450mm.



Glass Doors

INTERNAL GLASS DOORS

Our Glass Doors are available in both Clear and Translucent finishes, creating a bright and contemporary feel to any home. With a choice of Hinged or Sliding designs, these doors come in standard sizes to fit in most internal doorways.



Handles are available in both Polished Silver or Satin Silver.



The beauty is in the detail! Our understated door hinge is not only elegant, but complements the door beautifully.



DOOR FINISHES



HARDWARE FINISHES



DOOR DESIGNS & SIZES




HINGED DOORS

When light is needed in a home the alternative glass door is ideal. Available in 2 widths for various door apertures - fitting opening of 678 x 754mm wide and a height



Enter your room in bliss using our beautifully designed running gear.

Our sliding Glass Doors are brilliant for a more contemporary entrance to a room! Door openings need to be less than 2200mm high and 1810mm wide.




0800 980 3499 | SPACESLIDE.CO.UK

Complete THE LOOK

WE BELIEVE CHOOSING ANY NEW PIECE OF FURNITURE SHOULD BE FUN, BUT IT CAN BE OVERWHELMING WHEN THERE'S SO MANY POSSIBILITIES.

Our interior design team have had great fun pulling some mood boards together using some of our favourite finishes, so that you can see how everything comes together nicely.



Minimalist

BLEND SUBTLE MONOTONES WITH NATURAL TEXTURES IN A FLAWLESS FASHION. FROM BOLD TONES OF CHARCOAL, TO RUSTIC SHADES OF BEIGE, THE MINIMALIST CAN TURN SUBTLE UNDERTONES INTO A MODERNIST SANCTUARY.



Ageless

AN INSPIRATIONAL, BOLD MOVEMENT WITH AN AWARENESS OF BOTH THE PAST AND FUTURE. BLENDING DARK WITH LIGHT, CREATING A FLAWLESS, STRIKING AND DEFINING FEATURE.

Carini Walnut wood effect





Entertain

THE BOLD HUES INVITE YOU TO CURATE THEM IN A PLAYFUL MANNER, BLENDING SOFT CURVES WITH HARD LINES. SET FREE YOUR AVANT-GARDE AND CREATE SOMETHING TRULY UNIQUE.





Panel finishes

WOODGRAIN / MATERIAL







Nebraska Oak





Sand Orleans Oak



Stone Chestnut



Charcoal Weave



Beige Weave

Davos Oak



Dark Striped



Light Striped

Ritmonio Oak

ORDER ANY OF OUR FINISHES AT: spaceslide.co.uk/samples



All of our woodgrain / Material panel finishes are a panel effect.

Panel finishes

SINGLE TONE




White

^{*}Super Matt panel finish **Super Matt panel finish when used on Latitude 4 panel Shaker

[•] Only available to drawer fronts when used on furniture • Inverted channels to one side of the panel.

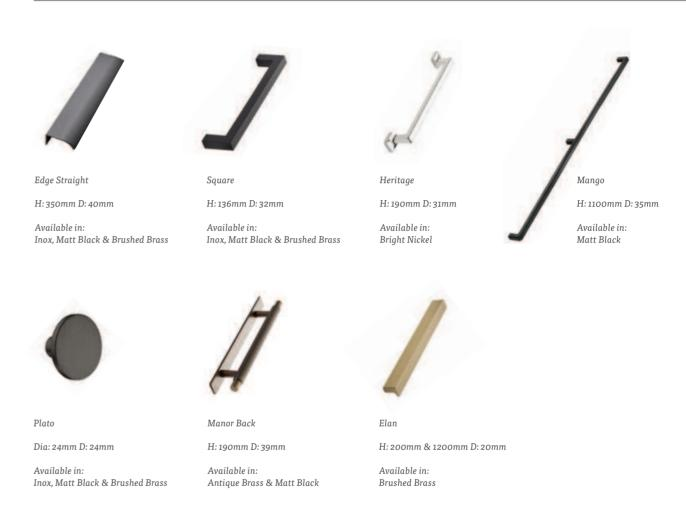
Panel finishes

GLASS / MIRROR



Hinged Wardrobes

HANDLES



HANDLE FINISHES



[•] Transparent/Translucent (toughened) glass

We'd love

TO MEET YOU

All of our furniture can be browsed and bought online using our design tools. This allows us to support anyone who isn't able to visit one of our showrooms in person.

Our team of experts can help survey and order your doors via our site, over the phone or via video call.

If you prefer meeting us face to face, then we'd love for you to pop into one of our showrooms to see all of our wonderful products for yourself.

Visit Spaceslide.co.uk to find your nearest showroom.









EXPERT

installation

With our professional installation service, from measuring up to installation, we can take control so you can put your feet up!

Beyond the quality of our installations, we take great pride in ensuring there is minimal disruption to your home and that your room is left clean and tidy.

Talk to a member of staff about booking our expert installation.

PROFESSIONAL

designers

We are able to offer free, no-obligation design appointments where our designers can give you advice on any of our products.

Our team of designers are well equipped to help you discover which style, colour and size will work best for your home.

Talk to a member of staff about booking your design consultation.

*Credit is subject to age, status and affordability. Terms & Conditions Apply. Home Decor GB Ltd FRN: [662610] Home Decor GB Ltd, Innovation Way, Woodhouse Mill, Sheffield, \$13.9AD trading as Spaceslide is a credit broker, not the lender and is authorised and regulated by the Financial Conduct Authority. Credit is provided by a panel of lenders. Authorised and Regulated by the Financial Conduct Authority.

FARNHAM showroom

123 Farnborough Road, Heath End, Farnham, GU9 9AW

SHEFFIELD showroom

Innovation Way, Woodhouse Mill, Sheffield, S13 9AD

HEMEL HEMPSTEAD

HEMEL HEMPSTEAD

FARNHAM

showroom

NORTH WEST/ NORTH WALES

LICHFIELD

SHEFFIELD

Unit 15, McDonald Way, Hemel Hempstead Industrial Estate, HP2 7EB

NORTH WEST / NORTH WALES We'll come to you

Call, email or visit our website to book a home appointment with our consultant.

LICHFIELD showroom

Eastern Park, Eastern Avenue, Lichfield, WS13 7SY

