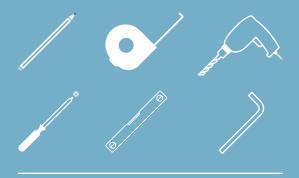
HOW TO FIT SLIDING DOORS

Assembly Instructions

TOOLS REQUIRED:



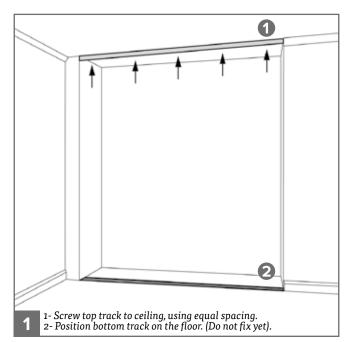
Please check your opening for any hidden electrical wires and water pipes before / screwing.

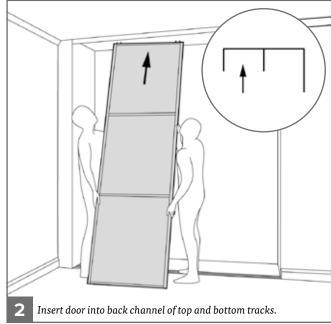


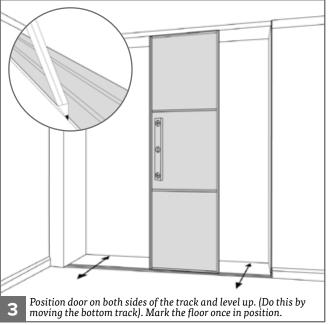
Screws not supplied. Use suitable screws and plugs.

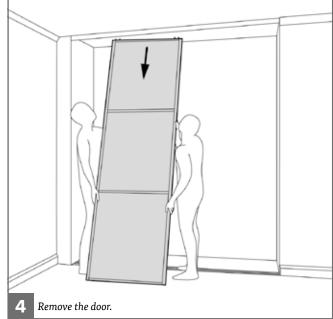
V2

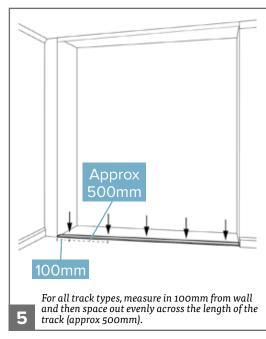


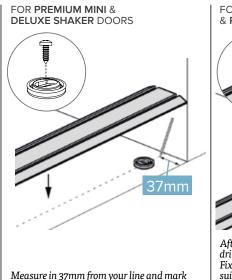






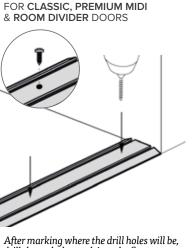


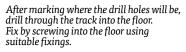




another line for the placement of your track fixing disks. Fix by screwing into the floor

using suitable fixings.





(You can also use double sided tape to secure bottom track if preferred).

