


# 2017/18 COLOUR TRENDS

#### Colour trends:

- 04 Blush & Sage
- 14 Charcoal
- 20 Couture

Our new 2017/18 colour trends book is aimed at identifying the main up and coming trends for the year ahead. Giving you a glimpse on what to expect as well showing you how to create these looks in your home.


## New to 2017/18...





# BLUSH & SAGE





PANTONE	7606 C
RGB	219 168 156
CMYK	15 40 35 0
PANTONE	7604 C
RGB	219 168 156
CMYK	15 25 25 0
PANTONE	430 C
RGB	124 147 143
CMYK	55 30 40 10
PANTONE	5523 C
RGB	185 200 197
CMYK	30 15 22 0
PANTONE	5315 C
RGB	223 221 224
CMYK	15 10 10 0
PANTONE	0131 C

#### **PROPORTIONS**

COMBINING SOFT SHADES OF BLUSH AND SAGE GREEN, THIS PALETTE CREATES A REFRESHING AND UPLIFTING VIBE. TEAMED WITH NATURAL WOOD AND LIGHT PASTEL SHADES, THESE COLOURS FORM THE PERFECT BASE FOR ANY ROOM.

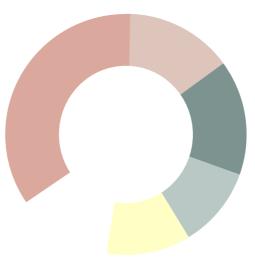
**RGB CMYK** 



SAGE GREEN, CONSIDERED AS THE NEUTRAL WITHIN THIS PALETTE, IS LIFTED BY ACCENTS OF BLUSH PINK AND NATURAL TEXTURES.

248 245 199


5 0 30 0



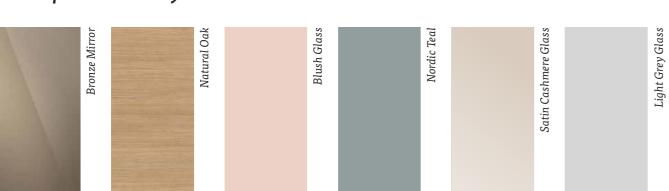
SOFT BLUSH IS COMPLIMENTED PERFECTLY BY NATURAL WOODS, PASTEL SHADES AND CONTEMPORARY BRONZE ACCESSORIES.

#### **COMPLIMENTARY FINISHES**

CREATE THE LOOK USING OUR NATURAL OAK OR BRONZE MIRROR SLIDING DOORS, WHICH WORK PERFECTLY ALONGSIDE THE GENTLE BLUSH AND SAGE TONES. NATURAL COLOURS SUCH AS STONE GREY AND CASHMERE ARE ALSO SUBTLE ENOUGH TO PAIR WELL WITH THIS COLOURS SCHEME WITHOUT OVERPOWERING THE SUBTLE TONES.



### Complimentary FINISHES











# CHARCOAL





**PANTONE** 5486 C **RGB** 90 121 120 **CMYK** 16 19 25 2

72 32 30 10

CMYK

#### **PROPORTIONS**

GREYS FORM THE PERFECT BASE FOR ANY ROOM WITH THE BLUE-GREY TONES BECOMING INCREASINGLY POPULAR THIS SEASON. THESE COMBINATIONS WORK WELL WITH A RANGE OF TONES, WITH FAWN AND VIBRANT GREEN TONES COMPLIMENTING PARTICULARLY WELL.



TONES OF GREY PROVIDE A STRIKING AND POPULAR BASE, HIGHLIGHTED WITH A FLASH OF BLUE.



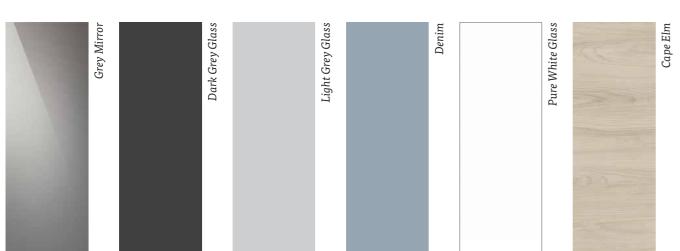
USING LIGHT GREY AS A BASE COLOUR OR FEATURE WALL HELPS TO CREATE THIS EFFECT WITHOUT BEING TOO OVERPOWERING. ACCESSORISING WITH DEEP BLUES AND SLATE GREY.

#### **COMPLIMENTARY FINISHES**

OUR GREY MIRROR OR LIGHT GREY GLASS SLIDING DOORS ARE IDEAL FOR CREATING THIS LOOK WITHIN YOUR HOME. FURNISH WITH LIGHT WOODGRAIN TEXTURES AND ACCESSORISE WITH BLUES AND MONOTONE PATTERNS.




## Complimentary FINISHES










# COUTURE





#### **PROPORTIONS**

TONES OF MOSS GREEN, MUSTARD YELLOW AND ROSE CREATE A VIBRANT AND PLAYFUL FEEL WITHIN THIS PALETTE. THESE BESPOKE COLOURS ARE GROUNDED WITH THE MORE CALMING SHADES OF LAVENDER AND BEIGE, SO AS NOT TO OVERPOWER THE HOME.

**RGB** 

**CMYK** 



LAVENDER IS SUBTLE ENOUGH TO BE USED OVER LARGE AREAS, CREATING A WARM AND CALMING BASE. ROSE AND DUSKY BLUE TONES WORK IN HARMONY WITH THIS PALETTE AND CAN BE USED TO CREATE FOCAL POINTS.

63 45 90

77 53 40 48



FOR A MORE VIBRANT EFFECT, USE ROSE WITH INJECTIONS OF MOSS GREEN AND MUSTARD YELLOW.

#### **COMPLIMENTARY FINISHES**

THIS COLOUR SCHEME WORKS WELL WITH NEUTRAL SHADES OF SATIN STONE GREY AND CONTRASTING WOOD TEXTURES. ALTERNATIVELY, USE OUR NORDIC TEAL OR LIGHT GREY DOORS AS A BASE FOR YOUR WARDROBE, AND BRING TO LIFE WITH A SPLASH OF HEATHER OR ROSE.



## Complimentary FINISHES







